

Catalog 1150 March 2020



CHANCE" **Series 90 Capstan Hoists**

• 1,000-lb. & 3,000-lb. Load Ratings • 12V, 115V, 230V, Hydraulic, Gasoline Powerful design for tough jobs.

Improved design features a multiple-planetary drive/backstop clutch assembled on the center shaft of a steel gearcase with full-length internal teeth. This design handles more rugged jobs, extends service life and reduces maintenance.





Optional Rope Lock – At left: Automatically supports load when fall line is released, until operator resumes hoisting. At right: The release lanyard permits lowering or lifting load with precise control over speed and distance.

— TABLE OF CONTENTS -

Versatile to various applications

Lightweight, powerful portable hoists move heavyweight and difficult-access tasks, including:

- Setting utility poles
- Cell tower erection
- Pulling wheeled equipment over obstacles
- Raising transformers (even over fences in back lots)
- Hoisting heavy insulators
- Stringing and tensioning conductors •
- Pulling indoor and underground cable

Simple technique eases all loads

- Graph and diagram at right (Fall Line) show capstan principle in action
- Operator effort remains low for typical loads simply by adding wraps on capstan drum
- Little effort is required, any crew member can run hoist

Example: 4 wraps of rope = 1:44 ratio.

That is, 1 lb. pull on Fall Line develops 44 lb. lift on Load Line. Therefore, 20 lb. of pull develops 880 lb. of lift.



Phone: 573-682-5521 Email: hpsliterature@hubbell.com Web: hubbellpowersystems.com

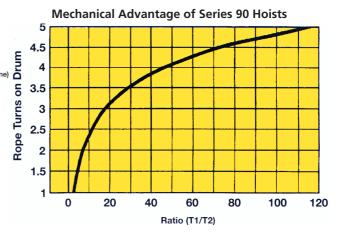




For improved load control, steel capstan drum features nickel-plated rope surface, larger radius at load-line wrap and rope hook. Position fall line so it will not pullover end of drum. If rope comes off end of drum and hook catches it, stop hoist, secure load and correct rope position on drum.

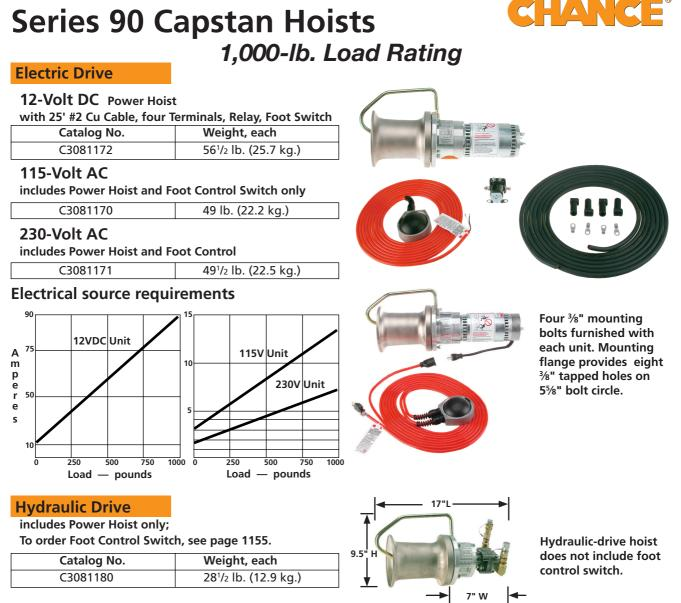
1,000-lb. Hoists and Accessories . . . Pages 1153 - 1158 3,000-lb. Hoists and Accessories . . . Pages 1159 - 1161

- Highly-accurate controls allow loads to be moved a fraction of an inch
- Note: Always use at least as many wraps of rope on the drum to lower a load as required to lift that load



Page 1152

March 2020



Gasoline Drive

includes Power Hoist and Foot Throttle Control only; Recommended bracket: C3080925, see next page.

Catalog No.		Weight, each	
C3081190		46 lb. (20.9 kg.)	
Series 90 Hoist	Rope Speed for 1,000 lb. load		Source Required to meet Rope Speed Rate
12-Volt DC	22 feet per minute		90 amperes motor current
115-Volt AC	40 feet per minute		14 amperes motor current
230-Volt AC	21 feet per minute		7 amperes motor current
Hydraulic	93 feet per minute		8 gal. per min. & 1,000psi
Gasoline	40 feet per minute		Engine speed: 7,000rpm

Gasoline unit features 35 cubic-centimeter 4-cycle engine.



Operating speed at full rating For continuous lift or pull at maximum rating (1,000 lb.) with a 20% duty cycle, table at left highlights information for each power-drive type:

- Rate of lift or pull (rope speed)
- Power output needed (source, minimum)

Recommended rope for capstan hoists

• Poly-Dacron or Composite Fiber Braided (consists of polyester fibers) shown in CHANCE Catalog Section 1250.





Series 90 Capstan Hoists

Options and Components for 1,000-lb.-rated hoists

All-Purpose Bracket

- For 1,000-lb. Series 90 hoists
- Includes two E3081334P chain clamps for poles, angles, and beams

Catalog No.	Weight, each
C3081335	26.5 lb. (12 kg.)

Bolt-Down Bracket

- For 1,000-lb. Series 90 hoists
- Same as above, except does not include chain clamps

E3081321P	9 lb. (4.1 kg.)

1,000-lb. Bolt-**Down Bracket** E3081321P



Universal Bracket

- Recommended for gasoline 1,000-lb. hoist
- Also fits other 1,000-lb. Series 90 & earlier 750-lb. hoists
- Bolts down or uses two C4170346 Chain Clamps (below) for mounting on poles, angles and beams

C3080925	13
----------	----



Universal Bracket C3080925 Recommended for Gasoline hoist



Chain Clamp for Series 90 hoists One per Cat. No.; for All-Purpose or Bolt-Down Brackets E3081334P 6 lb. (2.7 kg.)

Chain Clamp	for Universal Brackets only	
One per Cat. No., two required for C3080925 Bracket		
C4170346	7¹/ଃ lb. (3.2 kg.)	



Chain Clamp E3081334P (Chains are 72" long.)



Chain Clamp C4170346 (Chains are 85" long.)



Phone: 573-682-5521 Email: hpsliterature@hubbell.com Web: hubbellpowersystems.com





To fit angle steel and beams, furnished bolts pin the clamps to form a 90° attachment shoulder.



To fit poles up to 23" in diameter, chain clamps pivot to automatically adjust.



1

Series 90 Capstan Hoists

Options and Components (continued) for 1,000-lb.-rated hoists

Capstan Drum • For 1,000-lb. Series 90 hoists • Replacement, does not inclue	de mounting bolt or washer	E	
E3081327P	7 lb. (3.2 kg.)		
Rope Lock Device Includes mounting bolts an C3080856	for Series 90 hoists	1,000-lb. Capstan Drun E3081327P	
		 Rope Lock Device C3080 Must be ordered as a separate item. Includes 2 mounting bolts, washers and release lanyard. Accepts ¹/₂", ⁵/₈" and ³/₄" rope. 	856
Foot Controls	for Series 90 hoists		
for 12-Volt DC drive			
C4176145	3 ¹ /2 lb. (1.6 kg.)		
for 115- and 230-Volt AC dr	ive		
C4170337	4 lb. (1.8 kg.)		
T3081515 Foot Control with Guard	8 lb. (3.6 kg.)		
P3081512PK Foot Guard Kit	4 lb. (1.8 kg.)	C4176145	C4170337
for Hydraulic drive			
C3080685	24 lb. (10.9 kg.)		
Hydrau Foot Cor C30806	ntrol	Foot Guard Kit P3081512PK	Foot Control with Guard Kit T3081515PK
	ail: hosliterature@hubbell (com Web: hubbellpower	HUBBELL

CHANCE®

Swivel-Base Truck Mount

for 12V, 115V & Hydraulic 1,000-lb. Series 90 Capstan Hoists

Sets at angles needed for variety of jobs

- Turntable design permits proper alignment without repositioning service vehicle
- Heavy-gauge steel base bolts directly to truck body wherever convenient
- Bracket can be pinned at 15-degree interval around circular base for: stringing, tensioning, and sagging conductors; pulling in cable; hoisting equipment; setting poles; and pulling vehicles



This is not a personnel lifting device. A label on the unit warns against lifting people or loads directly above people.

To store hoist on C-bracket, simply remove four bolts. The C-bracket also can be bolted down for fixed-angle.

Utilize truck as portable power source

- Only 12V, 115V, 230V and Hydraulic 1,000-lb.-rated hoists are recommended for truck mounting
- See page 1153 to order

Swivel Bracket only

Catalog No.	Weight, each
C3080903	18 lb. (8.1 kg.)





C-Bracket only — c	omplete with mounting bolts
C3080890	5 lb. (2.3 kg.)


C-Bracket C3080890



Swivel Base Truck Mount (Assembled Swivel Bracket and C-Bracket at right)

Catalog No.	Weight, each
T3081506	23 lb. (10.4 kg.)

Swivel-Base Truck Mount T3081506





Page 1156

Weight, each

1 lb. (0.5 kg.)

Hitch-Receiver Mount for Swivel-Base Mount

for 12V, 115V, 230V & Hydraulic 1,000-lb. Series 90 Capstan Hoists

Quick and convenient, fits 2"-square towing receivers

- Faster than any other method, job-ready mount puts capstan hoist in right position for pulling, stringing, and lifting jobs
- With hoist stored on it, mount's square tube simply inserts and pins in any 2"-square receiver of a Class III or IV towing hitch

Specially designed for swivel-base mount

- T3080999 Hitch-receiver Mount features hole pattern specifically designed to fit Swivel-Base Mount T3081506 (for more details see page 1156)
- Swivel mount's turntable design permits proper alignment without repositioning service vehicle
- Swivel mount permits pinning bracket at every 15-degree interval around circular base for: stringing, tensioning, and sagging conductors; pulling in cable; hoisting equipment; setting poles; and pulling vehicles

Utilize truck as portable power source

- Hitch-Receiver Mount is rated at 1,000 lb. to correspond with ratings of capstan hoists for which it is intended
- Only 12V, 115V and Hydraulic 1,000-lb.-rated hoists are recommended for truck mounting
- See page 1153 to order

complete with band clamp

Catalog No.

C3080909

Catalog No.	Description	Weight	
T3080999 Hitch Mount for		21 lb. (9.5 kg.)	
13000333	Capstan Hoist	21 ID. (9.5 Kg.)	
PSC3081563	Hitch Mount with Swivel	62 lb. (28.1kg.)	
1303081303	Base	02 ID. (20.1Kg.)	

Weather Shield for 12-Volt DC hoist only



1,000 lb. rating **Hitch-Receiver Mount** T3080999 as furnished

PSC3081563 (Hitch Mount

with Swivel Base T3081506)










CHANCE

MATERIAL HANDLER SPECIAL APPLICATION

For AC, Hydraulic & Gasoline 1,000-lb. Series 90 Capstan Hoists (Order hoists on page 1153)

Application and Operation

- Portable system sets up fast where large vehiclemounted equipment is impractical
- Lifts tools, apparatus, sets poles, and moves materials in warehouse or store yard
- Automatically takes up rope on reel and keeps line out of dirt
- Mounts to wood, concrete, or steel poles and angle-member structures with one bracket and two chain clamps
- Operator can keep all activity in view while controlling lift with tension-adjustment knob and hoist's foot control

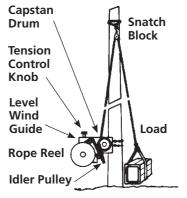


Material Handler chassis only

Catalog No.	Weight, each	
C3160760	38 lb. (17.2 kg.)	

Must order separately:

- C3080925 Bracket, for poles, beams or angles (page 1154)
- Two C4170346 Chain Clamps (page 1155)
- Poly-dacron or Polyester Braided Rope (Cat. Sect. 1250)
- C4170343H Take-Up Reel with handle (shown above; Capacity: 600 ft. x ¹/₂" rope or 1,500 ft. x ³/₈" rope; Weight: 20 lb. / 9 kg.)





Idler arm stores simply by moving wingbolt to another hole.





Series 90 Capstan Hoists 3,000-lb. Load Rating 12V, 115V Hydraulic, Gasoline





Electric Drive

115-Volt AC

includes Power Hoist and Foot Control Switch only

Catalog No.	Weight, each
C3081370	58 lb. (26.3 kg.)

Hydraulic Drive



includes Power Hoist only; To order Foot Control Switch, see page 1161.

	Catalog No.	Weight
Hydraulic	C3081380	44 lb. (20 kg.)

With Bayonet

for Collapsible Reel by others or Removable Capstan Drum C4170341




NOTE: Includes Power Hoist only.

To order Foot Control Switch, see page 1161.

	Catalog No.	Weight
Hydraulic Bayonet	C3080900	36 lb. (16.4 kg.)
Hydraulic Reversible	C3080940	100 lb. (45.4 kg.)

With Bayonet for Collapsible Reel by others or Removable Capstan Drum C4170341 ordered separately, page 1161.

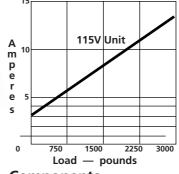


NOTE: Includes Power Hoist and Bolt-Down Bracket. To order Foot Control Switch, see page 1161.

Gasoline Drive

includes Power Hoist and Foot Throttle Control only Gasoline unit features 35 cubic-centimeter 4-cycle engine.

Catalog No.	Weight, each
C3081390	58 lb. (26.3 kg.)



Electrical source requirements

Components

- Four 1/2" mounting bolts furnished with each unit
- Mounting flange provides eight ½" tapped holes on 5-5/8 bolt circle
- Recommended rope for use with capstan hoists are Poly-Dacron or Composite Fiber Braided (consists of polyester fibers) as shown in CHANCE Catalog Section 1250

Series 90 3,000-lb. Hoist	Rope Speed for 3,000 lb. load	Source Required to meet Rope Speed Rate
115-Volt AC	12 feet per minute	14 amperes motor current
Hydraulic	30 feet per minute	8 gal. per min. & 1,000psi
Gasoline	11 feet per minute	Engine speed: 7,000rpm

Operating speed at full rating

For continuous lift or pull at maximum rating (3,000 lb.) with a 20% duty cycle, table at left highlights information for each power-drive type:

- Rate of lift or pull (rope speed)
- Power output needed (source, minimum)

Recommended rope for capstan hoists

 Poly-Dacron or Composite Fiber Braided (consists of polyester fibers shown in CHANCE Catalog Section 1250





Phone: 573-682-5521 Email: hpsliterature@hubbell.com Web: hubbellpowersystems.com March 2020



Series 90 Capstan Hoists

Options and Components for 3,000-lb.-Rated Hoists

All-Purpose Bracket

• For 3,000-lb. Series 90 hoists • Includes two E3081334P chain clamps for poles, angles, and beams

Catalog No.	Weight, each
C3081443	32 lb. (14.5 kg.)



2,000 lb MAX Working Load

CAPSTAN HOIST FIXED HITCH MOUNT For use with CHANCE 3,000 lb Capstan Hoists (max load 2,000 lbs) and CHANCE 1,000 lb Capstan Hoists (max load 1,000 lbs)

PSC3081578	45 lbs (20.4 kg)

Fits standard 2" hitch receiver

Chain Clamp

- One per Catalog No.
- for Series 90 hoists
 - Two required for All-Purpose or Bolt-Down Brackets

E3081334P	6 lb. (2.7 kg.)

Chain Clamp E3081334P (Chains are 72" long.)



Bolt-Down Bracket

- For 3,000-lb. Series 90 hoists
- Same as above, except does not include chain clamps

Catalog No.	Weight, each
E3081434P	14 lb. (6.4 kg.)

Capstan Drum

- For 3,000-lb. Series 90 hoists
- · Replacement, does not include mounting bolt or washer

Catalog No.	Weight, each
E3081362P	11 lb. (5 kg.)



Phone: 573-682-5521 Email: hpsliterature@hubbell.com Web: hubbellpowersystems.com

3,000-lb.

E3081434P

Bolt-Down Bracket



Options and Components (continued) for 3,000-lb.-rated hoists **Bayonet Adapter** retrofits on 3,000-lb. standard Bayonet Adapter C3080820 Hydraulic hoist for collapsible reel or C4170341 drum Catalog No. Weight, each C3080820 5 lb. (2.2 kg.) **Capstan Drum** Removable for 3,000-lb. hoist w/bayonet; $8\frac{1}{2}$ " dia. x $8\frac{1}{2}$ " length; on and off w/out tools Removable Capstan Drum C4170341 C4170341 12 lb. (5.4 kg.) Rope Lock Device C3080856 **Rope Lock Device** for Series 90 hoists Must be ordered as Includes mounting bolts and washers a separate item. C3080856 2 lb. (0.9 kg.) Includes 2 mounting bolts, washers and release lanyard. = **0**° • Accepts $\frac{1}{2}$, $\frac{5}{8}$ and • **0** ° ³/₄" rope. **Foot Controls** for Series 90 hoists for 115-Volt AC drive C4170337 4 lb. (1.8 kg.) C4170337 T3081515 Foot Control 8 lb. (3.6 kg.) with Guard P3081512PK Foot Guard 4 lb. (1.8 kg.) Kit for Hydraulic drive C3080685 24 lb. (10.9 kg.) for Gasoline drive T3080997 2 lb. (0.9 kg.) Foot Control with Guard Kit P3081515PK



Series 90 Capstan Hoists

Hydraulic Foot Control C3080685

Foot Guard Kit P3081512PK





Page 1161

Phone: 573-682-5521 Email: hpsliterature@hubbell.com Web: hubbellpowersystems.com March 2020



• 210 N. Allen St. • Centralia, MO 65240 • (573) 682-5521

NOTICE: For the latest revision of our Catalog and Literature, click here or visit our web site: www.hubbellpowersystems.com

NOTE: Hubbell has a policy of continuous product improvement. Please visit hubbellpowersystems.com to confirm current design specifications. ©Copyright 2019 Hubbell Incorporated

NEVER COMPROMISE[™]

www.hubbellpowersystems.com



March 2020

Catalog 1150